Oakland Mills Road 2013 to 2017

Crash Data

Source: Howard County Police Department

Extent: Old Montgomery Road to

Snowden River Parkway

326 reported crashes (average 65/year) Total:

Most Frequent Collision Types

97 rear-end collisions (21% result in injury)

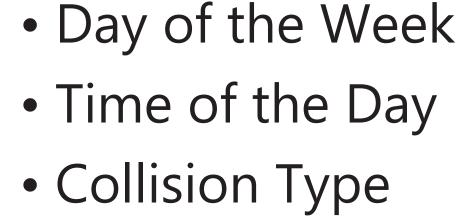
53 head-on collisions (47% result in injury)

Crashes by Time of Day and Day of Week

Day of Week


		<u>Sunday</u>	<u>Monday</u>	<u>Tuesday</u>	<u>Wednesday</u>	<u>Thursday</u>	<u>Friday</u>	<u>Saturday</u>
		23	50	51	45	57	54	46
11 PM to 1 AM	8	0	1	1	1	3	0	2
<u> 1 AM to 3 AM</u>	0	0	0	0	0	0	0	0
3 AM to 5 AM	2	0	0	0	0	0	0	2
<u>5 AM to 7 AM</u>	4	0	0	1	0	1	2	0
<u>7 AM to 9 AM</u>	22	0	4	5	4	6	3	0
9 AM to 11 AM	18	0	1	2	1	4	3	7
<u>11 AM to 1 PM</u>	40	5	8	6	6	5	4	6
<u>1 PM to 3 PM</u>	55	4	10	8	4	7	13	9
3 PM to 5 PM	55	6	3	8	8	11	13	6
<u>5 PM to 7 PM</u>	71	5	9	15	9	15	7	11
<u>7 PM to 9 PM</u>	28	1	9	3	4	5	4	2
9 PM to 11 PM	23	2	5	2	8	0	5	1

Attributes to be Studied



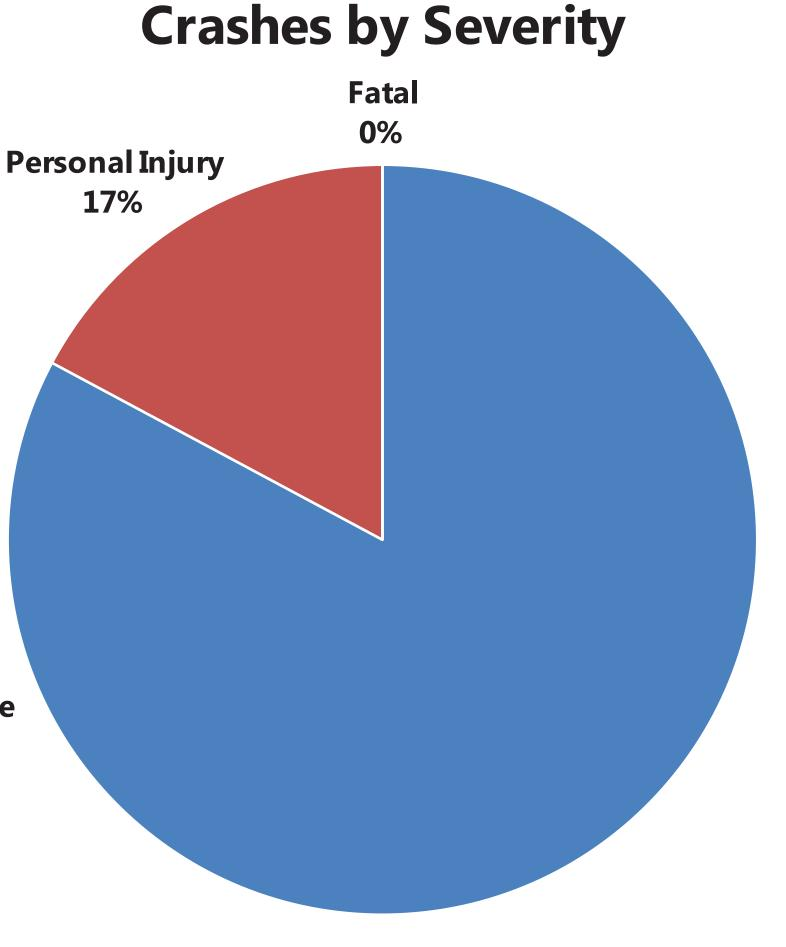
 Severity Contributing Factors

Location



& ASSOCIATES





Contributing Factors Cited in Crashes

