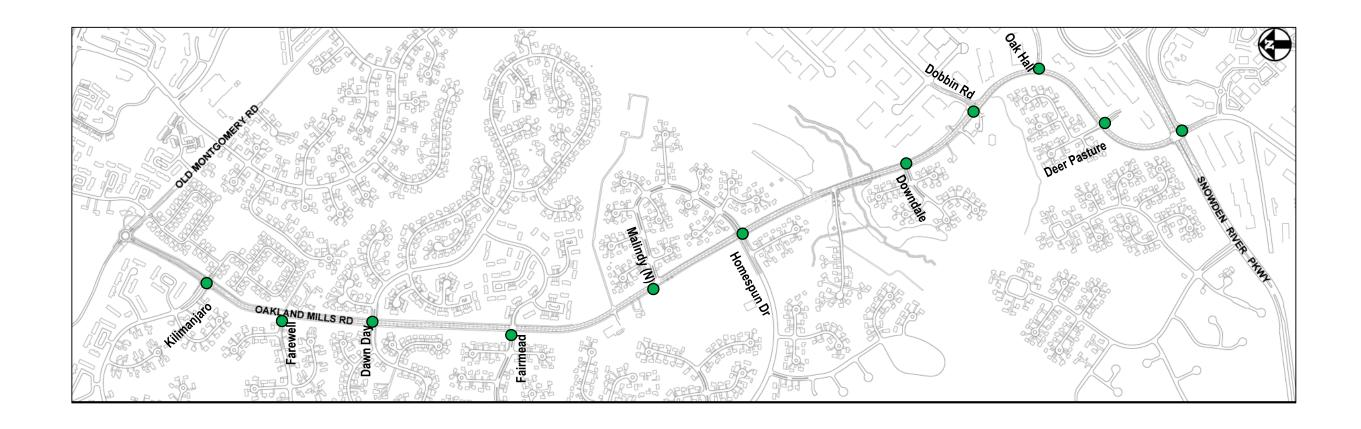


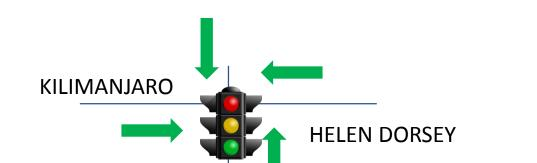
# Oakland Mills Rd, <u>AM Wait Times</u> Currently and under Road Diet Conditions



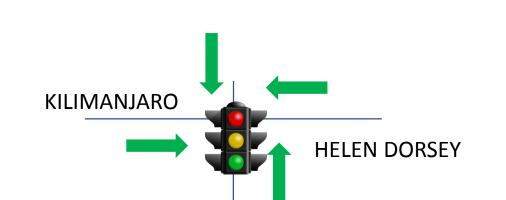
#### WHAT DOES LEVEL OF SERVICE REALLY MEAN?

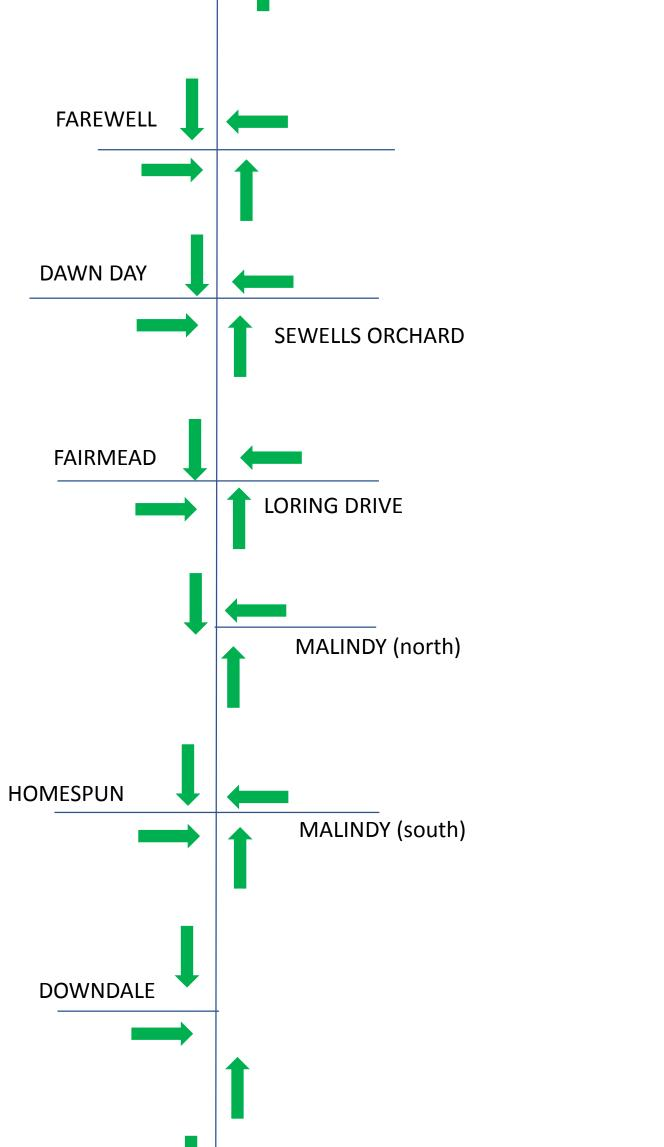
	Level of	Wait Times, per Driver (sec)	
			CTOD
	Service		STUP
	А	<u>&lt;</u> 10 sec	<u>&lt;</u> 10 sec
	В	>10 and <u>&lt;</u> 20 sec	>10 and <u>&lt;</u> 15 sec
	С	>20 and <u>&lt;</u> 35 sec	>15 and <u>&lt;</u> 25 sec
	D	>35 and <u>&lt;</u> 55 sec	>25 and <u>&lt;</u> 35 sec
	Е	>55 and <u>&lt;</u> 80 sec	>35 and <u>&lt;</u> 50 sec
	F	>80 sec	>50 sec

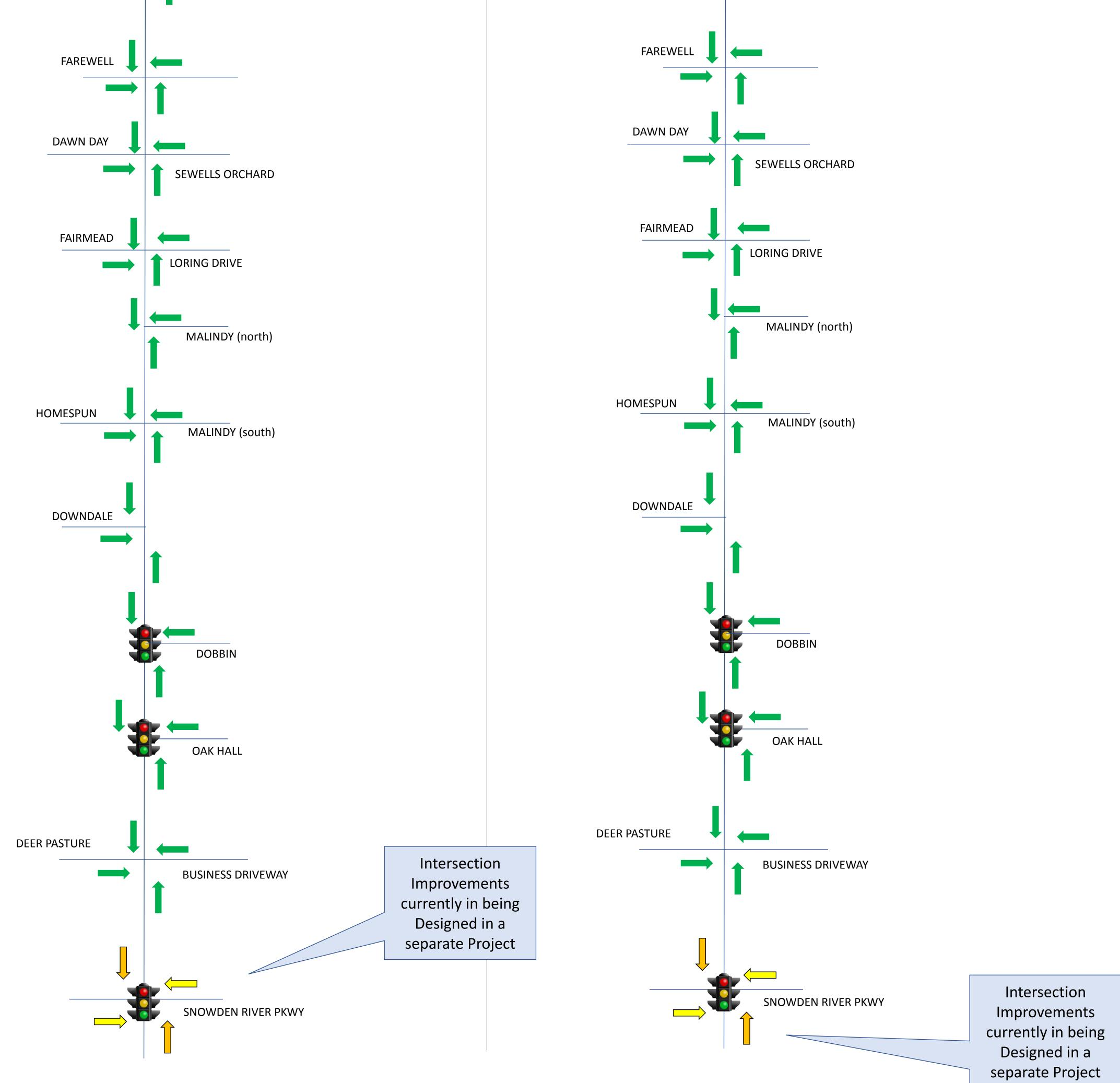
### Oakland Mills Rd, Currently



#### Oakland Mills Rd, with **Road Diet**

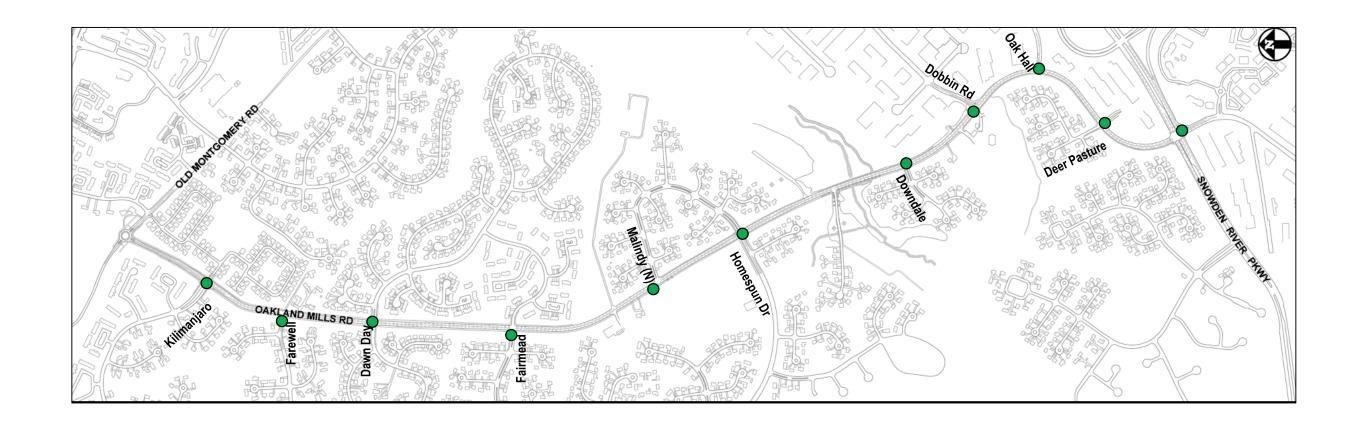








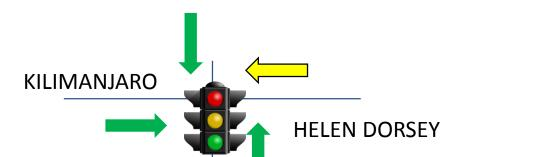
# Oakland Mills Rd, PM Wait Times Currently and under Road Diet Conditions



#### WHAT DOES LEVEL OF SERVICE REALLY MEAN?

	Level of	Wait Times, per Driver (sec)	
		<u> 1</u>	STOP
	Service		
	А	<u>&lt;</u> 10 sec	<u>&lt;</u> 10 sec
	В	>10 and <u>&lt;</u> 20 sec	>10 and <u>&lt;</u> 15 sec
	С	>20 and <u>&lt;</u> 35 sec	>15 and <u>&lt;</u> 25 sec
	D	>35 and <u>&lt;</u> 55 sec	>25 and <u>&lt;</u> 35 sec
	E	>55 and <u>&lt;</u> 80 sec	>35 and <u>&lt;</u> 50 sec
	F	>80 sec	>50 sec

# Oakland Mills Rd, Currently



### Oakland Mills Rd, with **Road Diet**

